Corporate Presentation August 2019

Safe Harbor

Safe Harbor Statement

The following presentation contains statements about expected future events that are forward-looking and subject to risks and uncertainties. For these statements, we claim the safe harbor for "forward-looking statements" within the meaning of the Private Securities Litigation Reform Act of 1995. For a discussion of factors that could cause actual results to differ materially from expectations, please refer to the risk factors described in our filings with the SEC.

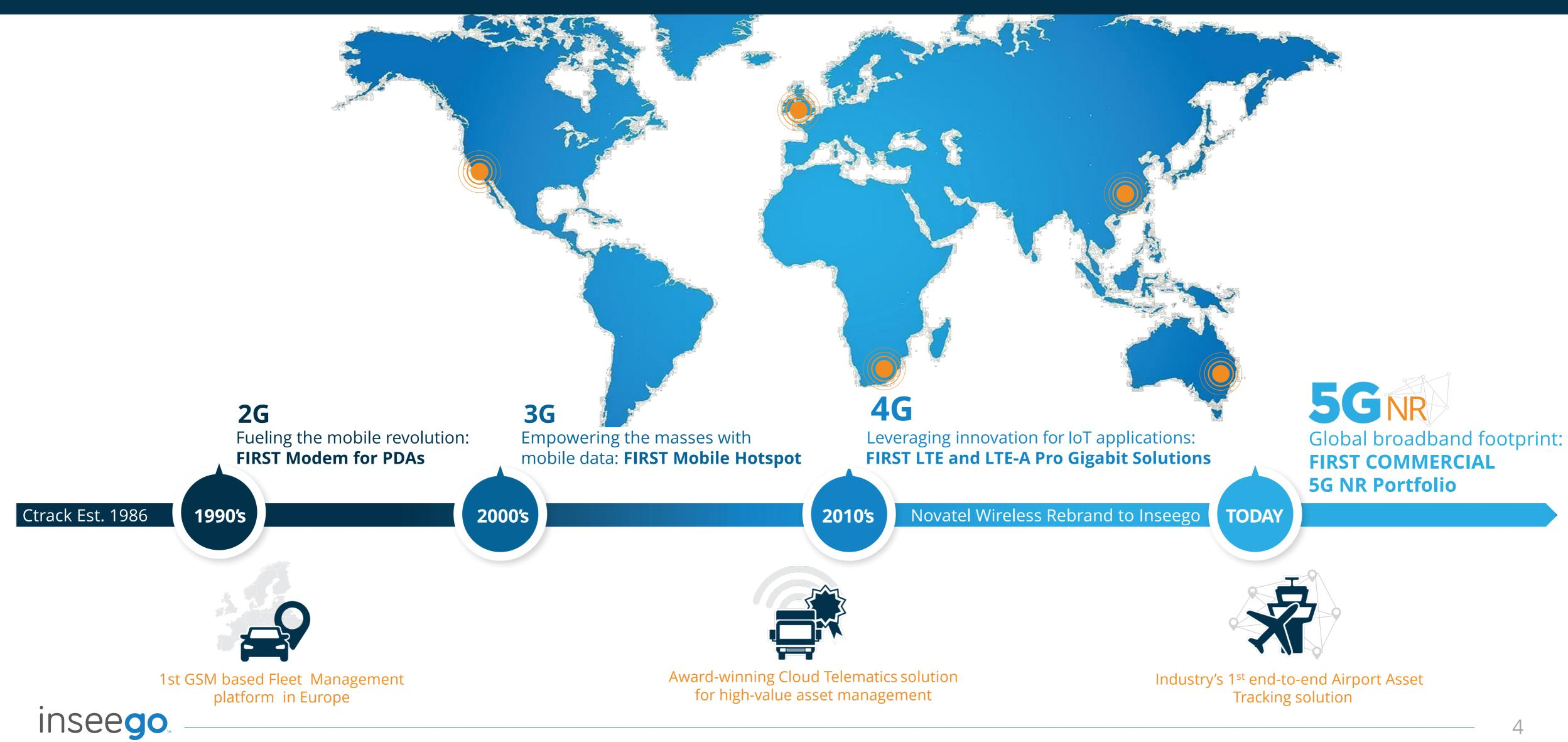
Non-GAAP Financial Measures

Non-GAAP gross margins, operating expenses, and earnings per share exclude restructuring charges, sharebased compensation expenses, amortization of the debt discount and debt issuance costs associated with our convertible notes, charges related to acquisition and divestiture activities and acquisition-related intangibleasset amortization. This presentation contains references to certain non-GAAP financial measures and should be viewed in conjunction with our press releases and supplementary information on our website (www.inseego.com/investors) which present a complete reconciliation of GAAP and Non-GAAP results.

5G is a Game Changer



Global Footprint NASDAQ: INSG



Leadership Team



DAN MONDOR Chairman & CEO SPECTRALINK | MITEL

CONCURRENT | NORTEL



STEVE SMITH EVP & CFO

TETRAVUE | MICROPOWER XITRON | APPLIED MICRO



SIMON RAYNE SVP & Managing Director UK, EMEA & APAC SPECTRALINK | MICROSOFT | SONY/ERICSSON







ASHISH SHARMA CMO & EVP IoT & Mobile Solutions

SPECTRALINK | GRAYMATICS ERICSSON | QUALCOMM



DOUG KAHN EVP Operations & Customer Success VISPERO | TOMTOM | HP



SVP Enterprise SaaS Solutions VERIZON | TELOGIS

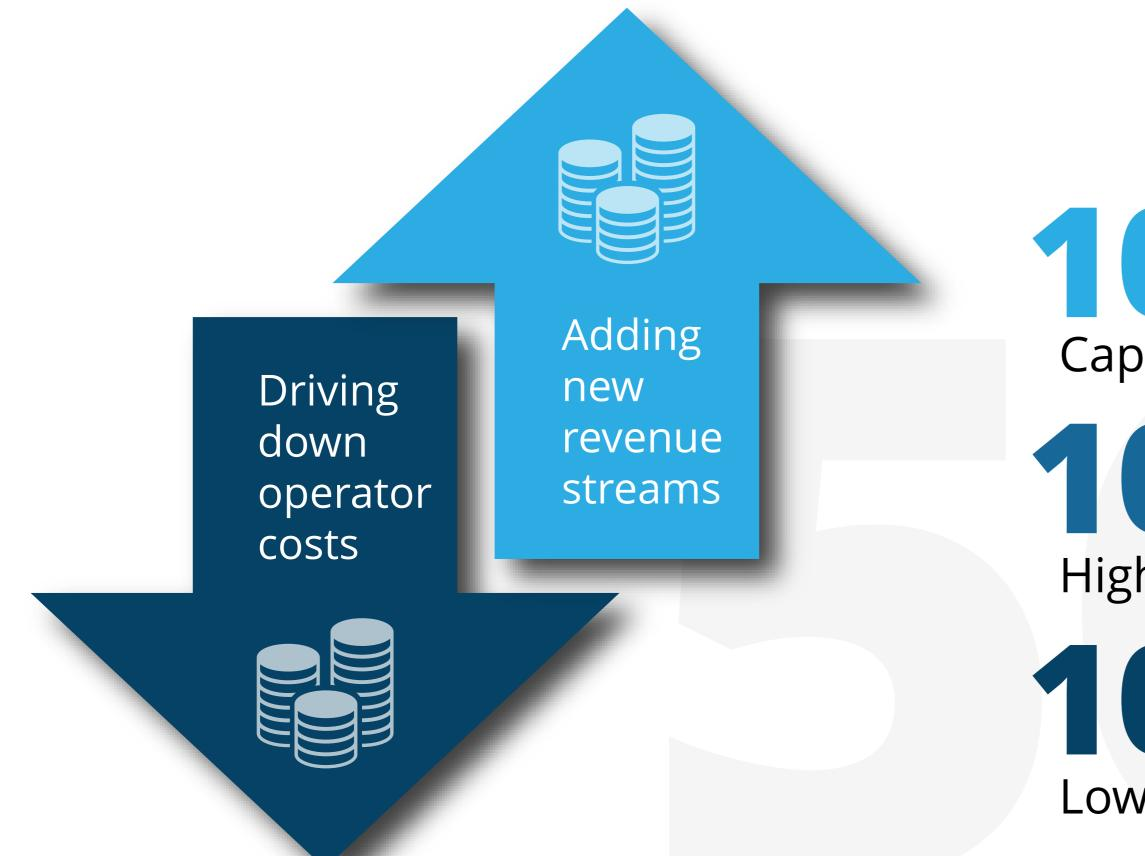
COMTECH

MARK FRISCH SVP Service Providers, Americas ERICSSON | NORTEL | COMSAT



RICK HARRIS SVP Enterprise, Americas SYMANTEC | IBM | NORTEL

5G Redefining The Economics of Wireless Broadband



6GHz of new spectrum auction being considered in North America ALONE

insee go.

- 100xCapacity
- 10x
- Higher speed
- 10xLower Latency

- Broadband spectrum at much lower cost/bit
- More capacity makes FWA attractive, with faster, cheaper deployment than cable
- High-speed streaming, AR/VR and other new enhanced mobile broadband use cases ramping up
- Massive IoT (including NB-IoT) scaling up



5G is Taking Off - Global Momentum



Current Pipeline of Global Mobile Operators

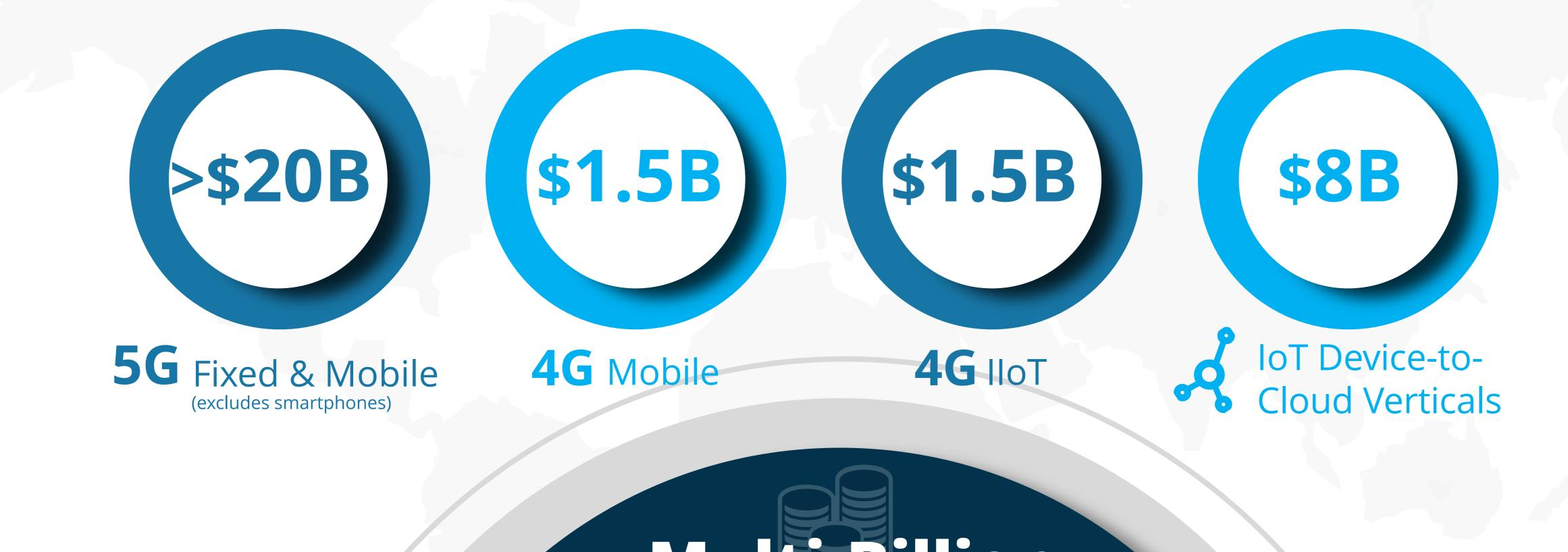
New Spectrum Driving Massive Network Capacity

5G NR

Sub 6 GHz 28 GHz 39 GHz



Inseego 5G and IoT Device-to-Cloud Growth Opportunity *Annual Global TAM





A Contraction of the second se



Redefining Mobile Broadband

Mobile 5G_{NR} Smart Edge




Education Remote Classrooms






Entertainment Download Movies in Seconds



Mobile Workforce Real-time Collaboration Peter Peter







Disrupting Fixed Wireless Access

5GNR Home Enterprise










Home Connect More, Do More in Real Time






Enabling Next Generation 5G Applications

Advanced Enterprise Security Sub-millisecond Latency Quick-response Algorithms Innovative Antenna Design

Fixed Wireless Mobile Edge



C-THRU







First Responders Augmented Reality

MENLO PAR



Carrier-grade solutions

Enterprise features

Inseego MiFi iQ™: Smart 5G Edge Unifying Platform Enabling 5G Applications

Superior RF performance

inseego

Universal global platforms

Multi-layer security

Optimized modem performance




Blue Chip Customers and Partners





Financials



2017

- Eliminated \$30M OPEX •
- Launched Inseego 2.0

2018

- Launched 3-year Growth Strategy
- Began Development of a Comprehensive 5G Portfolio
- 1st Mover in Aviation
- Delivered Record Adjusted EBITDA

Revenue

IoT & Mobile Solutions

Enterprise SaaS Solutions

Adj. EBITDA



Investing for the Future

2019 is about...

- 5G Driving Growth Planting Flags for Growth in 2H'19 and 2020
- **ROW Expansion** \bullet **Opportunities Across All Continents**
- Investing in R&D and Sales & Marketing • Product and Market Development

Trailing 12 Mo's

\$211.1M
\$147.5M
\$63.6M
\$15.6M



Inseego Target Operating Model

New Customers



New Verticals

Revenue Growth

Adj. EBITDA Margin

FCF as % of Adj. EBITDA


Net Leverage Ratio



New Geographies



New Products/ Applications



TARGET

> 25% CAGR
> 15% – 20%
> 60%
2 x





5G



Investment Highlights

- Management Team with Proven Track Record
- 5G, Industrial IoT and Cloud are **Growth Drivers**
- **Designed and Developed in** San Diego, CA
- **Recurring Revenue, High Margin** Solutions
- **First Mover in 5G** Device-to-Cloud Market

THANK YOU

NASDAQ: INSG

Global HQ: San Diego, CA www.inseego.com

For more information contact: **Investor Relations** joohunkim@mkrir.com

Media Relations anette.gaven@inseego.com

